Themed Playgrounds



10-/



Our Designs or Your Concepts

Themed Play





11-Δ



Themed Playgrounds















12-F

12-G

Our Designs or Your Concepts

Themed Play


























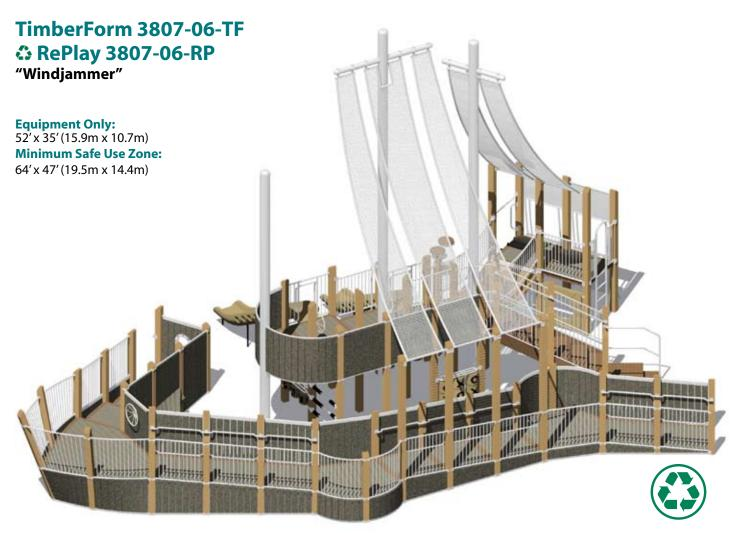




Equipment Only: 11'x 3'(3.4m x 1.0m)

Minimum Safe Use Zone: 23'x 15' (7.1m x 4.6m)





PipeLine 3807-08-PL

"S.S. Shipwreck"

Equipment Only: 26' x 15' (8.0m x 4.6m) **Minimum Safe Use Zone:** 38' x 27' (11.6m x 8.3m)

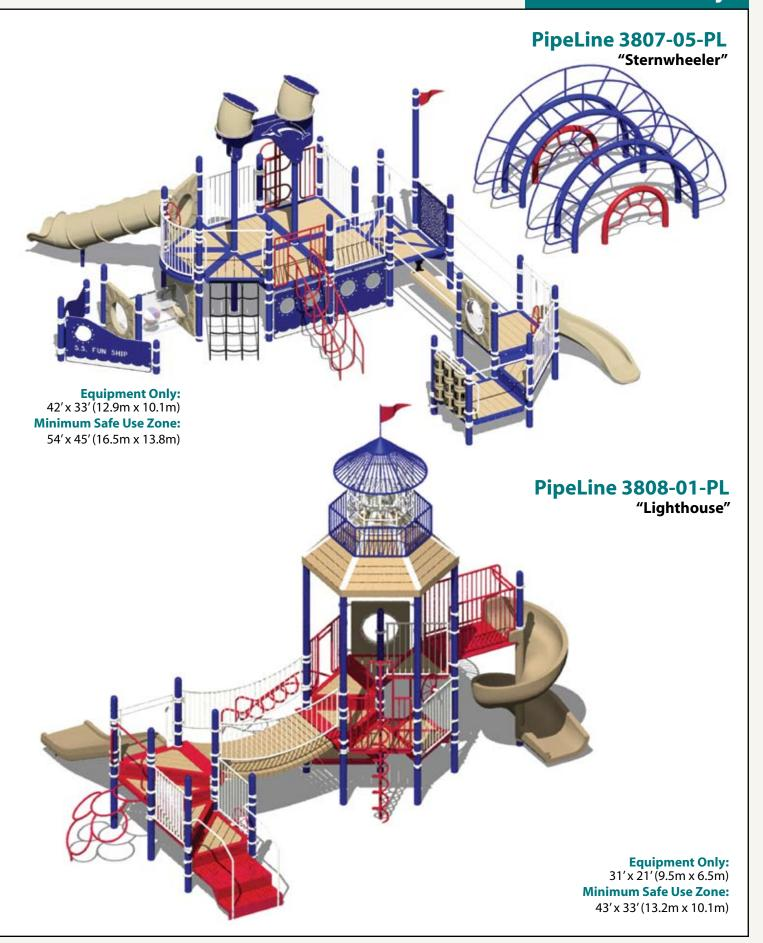


Custom Symbols and Wording

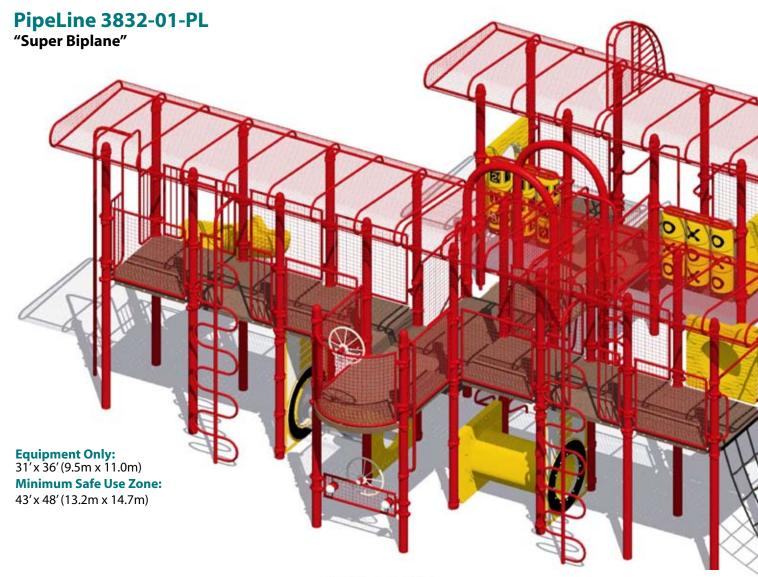
We can personalize the graphics and lettering for Themed Play Areas. Use the name of your local fire or police department, commemorate a celebrated ship or honor a historic person or event.









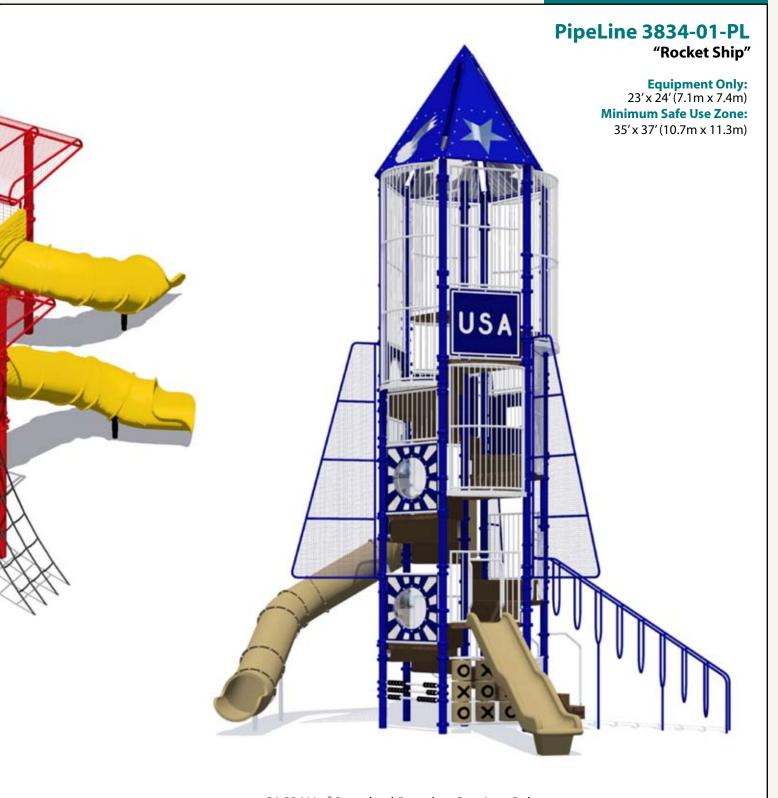


PipeLine 3833-01-PL "HeloPlayer™"

Equipment Only: 25' x 24' (7.7m x 7.4m) **Minimum Safe Use Zone:** 37' x 36' (11.3m x 11.0m)







CASPAX-7 Standard Powder-Coating Colors















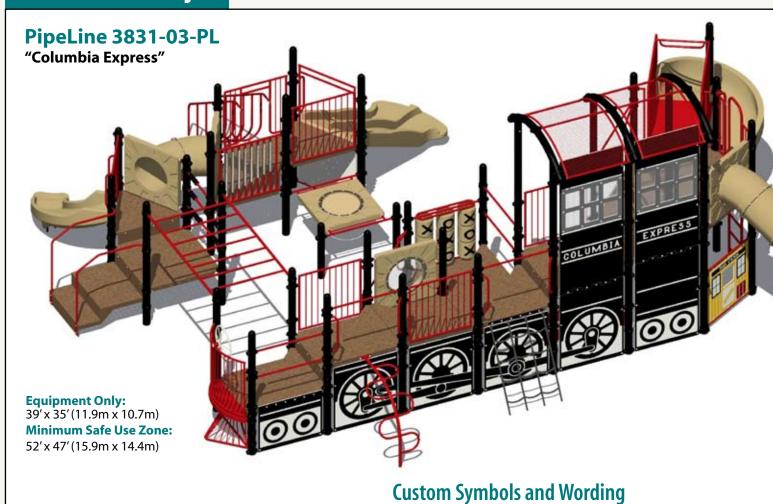






Due to variations in the printing process the colors shown above are only a guide to the actual powder-coating colors.

We can personalize the graphics and lettering for Themed Play Areas. Use the name of your local fire



PipeLine 3824-06-PL



Equipment Only: 45' x 21' (13.8m x 6.5m) **Minimum Safe Use Zone:**

57' x 33' (17.4m x 10.1m)

PipeLine 3823-08-PL

"Police Patrol"





Spring Rider See-Saw 3872-2



Equipment Only: 11'x 3'(3.4m x 1.0m)

Minimum Safe Use Zone:

23' x 15' (7.1m x 4.6m)





WARNING

Themed Playground Design Assistance

We can assist in creating a custom themed Play Area design addressing specific needs, styles and budget considerations. Experienced factory consultants are available to help the professional designer or recreator in creating a truly unique, site-specific themed playground. Telephone us at 1-800/547-1940 to start the discussion.

TimberForm 3815-02-TF

"Tractor"

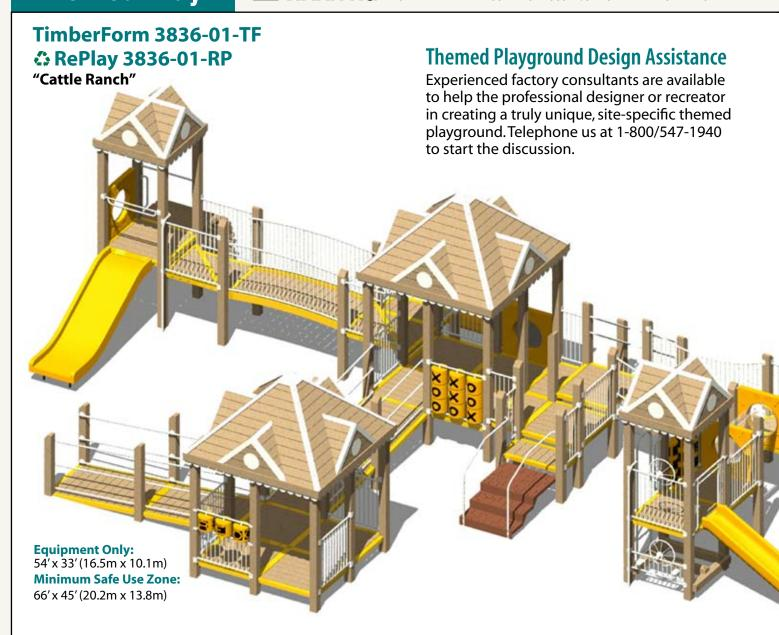


Minimum Safe Use Zone:

29' x 17' (8.9m x 5.2m)

Also available in PipeLine version.















Equipment Only: 57' x 35' (17.4m x 10.7m) **Minimum Safe Use Zone:** 69' x 47' (21.1m x 14.4m)





PipeLine 3821-00-PL

"Complete Train"







Equipment Only: 54' x 12' (16.5m x 3.7m) **Minimum Safe Use Zone:** 66' x 24' (20.2m x 7.4m)

PipeLine 3825-01-PL



Minimum Safe Use Zone: 31'x 18' (9.5m x 5.5m)

Individual Rail Cars:

3821-01-PL "Locomotive" 3821-02-PL "Tender" 3821-03-PL "Flat Car" 3821-04-PL "Freight Car" 3821-05-PL "Tank Car" 3821-06-PL "Dining Car"

3821-07-PL "Passenger Car"

3821-08-PL "Caboose"

Individual Rail Car

Minimum Safe Use Zone: Varies